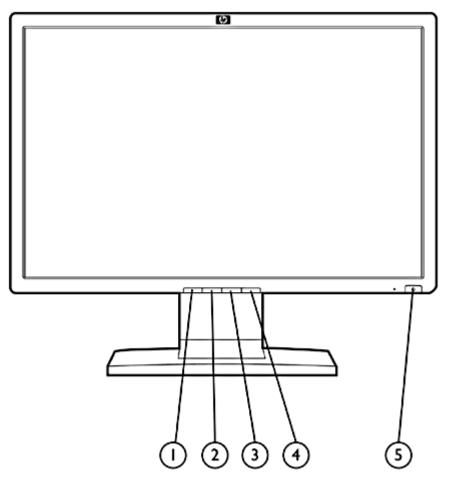
Overview



- 1. Opens, selects or exits the OSD menu.
- 2. Navigates backward through the OSD menu and decreases adjustment levels. When the OSD menu is inactive, activates the auto-adjustment feature to optimize the screen image.
- 3. Navigates forward through the OSD menu and increases adjustment levels.

#### Models

Workstation Volume and Business Desktop Channel

- 4. Selects video input, DVI-I#1 or DVI-I#2.
- 5. Turns the monitor on or off.



EF224A4#xxx

### Technical Specifications

Panel	Туре	24-inch Wide Format Active Matrix TFT (thin film transistor)		
	Viewable Image Area (diagonal)	24 in (60.96 cm)		
	Screen Opening (WxH)	20.47 x 12.83 in (52.0 x 32.6 cm)		
	<b>Viewing Angle</b> (typical) <sup>1</sup>	Up to 178° H/ 178° V (10:1 minimum contrast ratio)		
	<b>Brightness</b> (typical) <sup>1</sup>	Up to 500 nits (cd/m2)		
	Contrast Ratio (typical) <sup>1</sup>	Up to 1000:1		
	<b>Response Time</b> (typical) <sup>1</sup>	6 ms (typical gray to gray)		
	Pixel Pitch	0.270 mm		
	Color Gamut	72%		
	<b>Backlight Lamp Life</b> (to half brightness)	50K hours		
	Bezel Width	18.5 mm		
<b>On Screen Display</b> (OSD)	Buttons or Switches	Input Select, Auto Adjust, OSD Up, OSD Down, OSD Menu Select, Power		
Controls	Languages	English, French, German, Spanish, Italian, Japanese, Dutch		
	User Controls	Brightness, contrast, positioning, color temperature, individual color control, serial number display, full screen resolutions, clock, clock phase, input selection (includes separate direct access key for dedicated swap between inputs 1 and 2), factory reset		
Signal Interface/ Performance	Horizontal Frequency	30 to 94 kHz (VGA input); 30 to 92 KHz (DVI input) (for modes with pixel clock less than 157 MHz)		
	Vertical Frequency	48 to 85 Hz (VGA and DVI input)		
	Native Resolution	1920 x 1200 @ 60 Hz (recommended) (native aspect ratio of 16:10)		
	Preset VESA Graphic Modes (non-interlaced)	1920 x 1200 @ 60Hz		
		1600 x 1200 @ 60 Hz, 75 Hz		
		1280 x 1024 @ 60 Hz, 75Hz, 85 Hz		
		1280 x 960 @ 60 Hz		
		1152 x 900 @ 66 Hz		
		1024 x 768 @ 60 Hz, 75 Hz, 85 Hz		
		800 x 600 @ 60 Hz, 75Hz		
		640 x 480 @ 60 Hz, 75 Hz		
	Text Mode	720 x 400 @ 70 Hz		
	Mac Mode	1152 x 870 @ 75 Hz and 832 x 624 @ 75 Hz		
	Sun Mode	1152 x 900 @ 66 Hz		
	Maximum Pixel Clock Speed	202 MHz (VGA input); 162 MHz (DVI input)		
	User Programmable Modes	Yes, 20		
·				



### Technical Specifications

	Anti-Glare	Yes		
	Anti-Static	Yes		
	Default Color	6500 K		
	Temperature			
Video and Other Inputs	Plug and Play	Yes		
	Self Powered USB 2.0 Hub	One upstream, four downstream ports (located on side of monitor, cable included)		
	Input Signal	Two DVI-I (VGA analog and digital) inputs		
	Input Impedance	75 ohms ± 10%		
	Sync Input	Separate sync (HSYNC/VSYNC); composite sync, Sync on Green		
	Video Cable	Two VGA to DVI-I and two DVI-D to DVI-D cables included		
	Video Cable Length	5.9 ft (1.8 m)		
Power	Input Power	Auto-Ranging, 90 to 132 VAC and 195 to 265 VAC; internal power supply, 50 Hz/60 Hz		
	Frequency	47.5 to 63 Hz		
	Typical Power Consumption	75 watts		
	Maximum	< 110 watts		
	Power Saving	< 2 watts		
	Power Cable Length	6.2 ft (1.9 m)		
Mechanical	<b>Dimensions</b> (H $x W x D$ )	Unpacked	14.6 (min) to 19.7 (max) x 22 x 9.1 in (37.1 (min) to 50.1 (max) x 55.4 x 23.2 cm)	
		Unpacked w/o stand (head only)	14.4 x 22 x 3.7 in (36.6 x 55.84 x 9.2 cm)	
		Packaged	11.7 x 22.1 x 25.6 in (29.8 x 56.0 x 65.1 cm)	
	Weight	Unpacked	23.6 lbs (10.7 kg )	
		Packaged	32.4 lbs (14.7 kg)	
	Tilt Range	$-5^{\circ}$ to $+25^{\circ}$ vertical		
	Swivel Range	$-45^{\circ}$ to $+45^{\circ}$		
	Height Adjustable	Yes, range 5.1 in (130 mm)		
	Pivot Rotation	Yes		
	Base	Detachable, ships detached		
Environmental	Temperature – Operating	46° to 95° F (10° to 35° C)		
	Temperature – Non-operating	6° to 140° F (-10° to 60° C)		
	Humidity – Operating	20% to 80% non-condensing		
	Humidity – Non-operating	5% to 85%		
	Altitude – Operating	+12,000 ft		
	Altitude –	+40,000 ft		
	Non-operating			
Environmental Data	Eco-Label Certifications and Declarations	This product has received or is in the process of being certified to the following approvals and may be labeled with one or more of these marks:		



### Technical Specifications

	<ul> <li>ENERGY STAR®</li> <li>IT ECO declaratio</li> <li>TCO 03</li> </ul>	n		
Energy Consumption (in accordance with ENERGY STAR® test method)		AC Input Voltage at 115 VAC +/- 5 VAC, 60 Hz +/- 3 Hz	AC Input Voltage at 230 VAC +/- 5 VAC, 50 Hz +/- 3 Hz	
Normal Operation	45.48 watts	45.18 watts	45.54 watts	
First Low Power/Sleep Mode	1.07 watts	1.02 watts	1.19 watts	
Second Low Power/Deep Sleep Mode	1.07 watts	1.02 watts	1.20 watts	
Off	0.005 watts	0.006 watts	0.025 watts	
Heat Dissipation*		AC Input Voltage at 115 VAC +/- 5 VAC, 60 Hz +/- 3 Hz	AC Input Voltage at 230 VAC +/- 5 VAC, 50 Hz +/- 3 Hz	
Normal Operation	154.16 BTU/hr	155.18 BTU/hr	155.39 BTU/hr	
Sleep	3.65 BTU/hr	3.48 BTU/hr	4.06 BTU/hr	
Second Low Power/Deep Sleep Mode	3.65 BTU/hr	3.48 BTU/hr	4.09 BTU/hr	
Off	0.017	0.020	0.085	
* Heat dissipation is calcul one hour.	ated based on the measur	red watts, assuming the se	rvice level is attained for	
Longevity and Upgrading	Upgradeability features contained in the product include: One upstream and four downstream USB ports			
Ergonomics	The monitor meets the ergonomic requirement of EN-ISO 13406-2 for flat panel displays.			
Additional Information	This product is in compliance with the Restrictions of Hazardous Substances (RoHS) Directive, 2002/95/EC.			
	This HP product is designed to comply with the Waste Electrical and Electronic Equipment (WEEE) Directive, 2002/96/EC.			
	Plastics parts weighing over 25 grams used in the product are marked per ISO 11469 and ISO1043.			
	Display meets the requirement for low frequency electromagnetic fields per TCO and prEN50279 A/B/C. Packaging Materials			
			0.47 kg	
	<ul><li>HDPE Bag</li><li>Polystyrene</li></ul>		0.0765 kg 0.28 kg	
Material Usage	This product does not contain any of the following substances in excess of regulatory limits (refer to the HP General Specification for the Environment at:			



Packaging

#### HP LP2465 24-inch Widescreen LCD Monitor

Technical Specifications

www.hp.com/hpinfo/globalcitizenship/environment/supplychain/ gen\_specifications.html):

- Asbestos
- Certain Azo Colorants
- Certain Brominated Flame Retardants may not be used as flame retardants in plastics
- Cadmium
- Chlorinated Hydrocarbons
- Chlorinated Paraffins
- Formaldehyde
- Halogenated Diphenyl Methanes
- Lead carbonates and sulfates
- Lead and Lead compounds
- Mercuric Oxide Batteries
- Nickel finishes must not be used on the external surface designed to be frequently handled or carried by the user.
- Ozone Depleting Substances
- Polybrominated Biphenyls (PBBs)
- Polybrominated Biphenyl Ethers (PBBEs)
- Polybrominated Biphenyl Oxides (PBBOs)
- Polychlorinated Biphenyl (PCB)
- Polychlorinated Terphenyls (PCT)
- Polyvinyl Chloride (PVC) except for wires and cables, and certain retail packaging has been voluntarily removed from most applications.
- Radioactive Substances
- Tributyl Tin (TBT), Triphenyl Tin (TPT), Tributyl Tin Oxide (TBTO)

HP follows these guidelines to decrease the environmental impact of product packaging:

- Eliminate the use of heavy metals such as lead, chromium, mercury and cadmium in packaging materials.
- Eliminate the use of ozone-depleting substances (ODS) in packaging materials.
- Design packaging materials for ease of disassembly.
- Maximize the use of post-consumer recycled content materials in packaging materials.
- Use readily recyclable packaging materials such as paper and corrugated materials.
- Reduce size and weight of packages to improve transportation fuel efficiency.
- Plastic packaging materials are marked according to ISO 11469 and DIN 6120 standards.

End-of-life Management<br/>and RecyclingHewlett-Packard offers end-of-life HP product return and recycling programs<br/>in many geographic areas. To recycle your product, please go to:<br/>www.hp.com/recycle or contact your nearest HP sales office. Products<br/>returned to HP will be recycled, recovered or disposed of in a responsible<br/>manner.Hewlett-Packard<br/>Corporate Environmental<br/>InformationFor more information about HP's commitment to the environment:<br/>Global Citizenship Report<br/>www.hp.com/hpinfo/globalcitizenship/gcreport/index.html



**Eco-label** certifications

Technical Specificat	tions		
		www.hp.com/hpinfo/globalcitizenship/environment productdesign/ecolabels.html ISO 14001 certificates: www.hp.com/hpinfo/globalcitizenship/environment/ operations/envmanagement.html	
Other	Accessories Included	Two VGA to DVI-I cables - connects the graphic card's VGA connector to the monitor's input #2 (DVI-I analog) connector Two DVI-D to DVI-D cables - connects the graphic card's DVI-D digital connector to the monitor's input #2 (DVI-I digital) connector	
	Software	Pivot Pro software from Portrait Displays, Inc. interacts with your PC's native graphics driver to enable seamless portrait screen redraws with a simple mouse-click or keyboard command. Pivot Pro supports 90-degree portrait and landscape views. Language support is available in English, Japanese, French, German, Spanish, Italian, and Traditional and Simplified Chinese.	
		HP Display Assistant is a software utility that allows monitor adjustment, color calibration, and security/asset management using the Display Data Channel Command Interface (DDC/CI) protocol of the connected desktop PC.	
		HP Display LiteSaver feature allows you to schedule Sleep mode at preset times to help protect the monitor against image retention, drastically lower power consumption and energy costs, and extend the lifespan of the monitor.	
	User Guide Languages	English, B. Portuguese, French, LA Spanish, Korean, S. Chinese, T. Chinese, Bahasa, Japanese, Danish, Finnish, German, Norwegian, Spanish, Swedish, Greek, Polish, Russian, Slovenian, Turkish	
	Warranty Languages	English, Canadian French, LA Spanish, Brazilian Portuguese, Danish, German, Castilian Spanish, French, Italian, Dutch, Norwegian, Finnish, Swedish, Bahasa Indonesian, Korean, T. Chinese, S. Chinese	
	Color	Carbonite/silver	
	VESA External Mounting	Yes (Standard 4 hole pattern, 100 mm)	
	Security Lock-Ready	Yes	
Options	HP LCD Speaker Bar-Part number: EE418AA	Powered directly by the monitor or PC, the Speaker Bar seamlessly attaches to the monitor's lower bezel to bring full audio support to select HP flat panel monitors. Features include dual speakers with full sound range and an external jack for headphones. Sold separately. For more information, refer to the HP LCD Speaker Bar QuickSpec.	
	HP Security Lock-Part number PC766A	Combines aircraft-grade steel and Kevlar fiber to securely lock down your monitor and help prevent theft.	
Certification and Compliance	Australian ACA Approval, Canadian Requirements/CSA, CE Marking, China CCIB/CCEE Approval, CISPR Requirements, Eastern European Approvals, ENERGY STAR® qualified, FCC Approval, German Ergonomic (TUV and GS Mark), ISO 13406-2 Pixel Defect Guidelines, Mexican NOM Approval, MIC Requirements (New Zealand), Nordic Approvals (Nemko, Fimko, Demko, Semko), PC99 Certified, S. Korean MIC Approval, Taiwan BSMI Approval, TCO 03 (emissions, ergonomics, environment), TUV- Ergo, UL Listed, VCCI Approvals, Microsoft® Windows® Certification (Microsoft® Windows® 98, Microsoft Windows 2000, Microsoft Windows XP, and Windows Vista®), EPEAT <sup>™</sup> Silver		
Compatibility	Compatible with platforms products.	s using the VESA standard video modes. Recommended for use with HP	



#### Technical Specifications

#### Service and Warranty

Three years parts, labor, and on-site service. 24-hour, 90-day, toll-free technical support. Replacement options may include second business day on-site service, or next business day direct replacement, at HP's sole discretion. With direct replacement, HP will ship a replacement display product directly to you. Using the prepaid shipping labels provided, return your failed display to HP in the same packaging as the replacement. Certain restrictions and exclusions apply. For details see your product warranty or contact HP Customer Support.

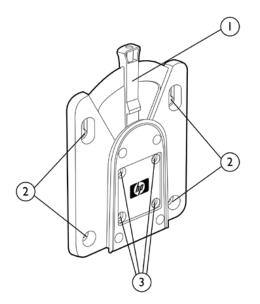
<sup>1</sup> All performance specifications represent the typical specifications provided by HP's component manufacturers; actual performance may vary either higher or lower.

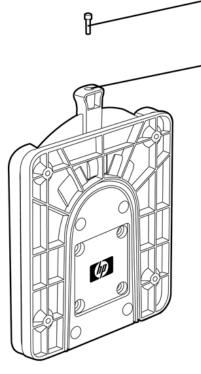
<sup>2</sup> Response time: 13 ms rise and fall, 6 ms gray to gray.

<sup>3</sup> Service levels and response times for HP Care Pack Services may vary depending on your geographic location. Service starts from date of hardware purchase. Restrictions and limitations apply. HP Care Pack Services extend service contracts beyond the standard warranties. To choose the right level of service for your HP product, use the HP Care Pack Services Lookup Tool at: www.hp.com/go/lookuptool. Additional HP Care Pack Services information by product is available at: www.hp.com/hps/carepack.



#### Overview - HP LCD Monitor Quick Release





- 1. Release/locking
- 2. Four 100 mm VESA mount screw holes
- Mounting holes for attachment to back of HP LP1965, LP2065, and HP LP2465 monitor stands
- 1. Four 100 mm VESA mount screw holes 1. Locking pin screw
  - 2. Locking pin hole on release/locking arm

#### Introduction

The HP Quick Release, which ships standard with the HP LP2465 24-inch Widescreen LCD Monitor, is an easy to use, 100 mm VESA-compliant, flat panel monitor mounting solution that allows you to quickly and securely attach a flat panel monitor to a variety of stands, brackets, arms or wall mounts. HP Quick Release can also be used for mounting any combination of devices that are compatible with the 100 mm VESA Flat Display Mounting Interface Standard. The failsafe "Sure-Lock" mechanism snaps the monitor (or mounted device) securely in place, and can be further secured with a theft-deterrent security screw.

### Uniquely flexible product configurations

HP Quick Release enables uniquely flexible product configuration alternatives in a variety of settings, such as:

- Storefronts/kiosks: Mount flat panel monitors for easy viewing and add touchscreens for interactivity.
- Trade shows: Securely mount LCD TVs or monitors in common areas and quickly remove them for safekeeping at the end of the day.
- Front office environments: Minimize desk space requirements with wall or swing-arm mounting of monitors in reception areas.
- Training labs: Mount a monitor directly on a 100 mm VESA-compatible PC or an HP Thin Client for all-in-one convenience.
- Medical/institutional settings: Securely mount monitors in nursing stations and public areas.
- Conference rooms: Mount projectors (with 100 mm VESA-compliant pre-drilled holes) on ceilings, and monitors on walls or tables.



#### Technical Specifications - HP LCD Monitor Quick Release

Mechanical	Dimensions	Packaged	7.8 x 6.25 x 1.5 in (19.8 x 15.9 x 3.8 cm)
	$(H \times W \times D)$	Unpackaged	6.3 x 5.2 x 0.65 in (16 x 13.2 x 1.65 cm)
	Weight	Packaged	1.1 lb (0.49 kg)
		Unpackaged	0.82 lb (0.37 kg)
Additional components	<ul> <li>Eight 10 mm mounting screws (for attachment to VESA compliant monitor mounts)</li> <li>Eight 15.5 mm mounting screws (for attachment to HP Thin Client products)</li> <li>Four 20 mm mounting screws (for attachment to back of select HP flat panel monitor stands)</li> <li>One Quick Release "locking" screw</li> </ul>		
Color	Carbonite		
Notes	<ol> <li>No HP monitors allow positioning of a thin client product between a monitor screen and its stand.</li> <li>The Quick Release device is not to be used between a monitor screen and its stand unless provided that way from the factory.</li> <li>Under no circumstances is the Quick Release device intended to be used in an orientation where the Release/Lock lever is oriented downward.</li> </ol>		
Supported weight capaci	upon the mounting confi i.e. the combined weight 24 pounds. Because mo may vary, mounting faste that you consult with a qu appropriate type and que	guration used. Please note t of the monitor and a secon unting surfaces vary widely c eners are not supplied (other ualified engineering, archite	t a maximum of up to 24 lbs (10.9 kg) depending this is a total weight limit for all devices mounted, and device such as an HP Thin Client cannot exceed and the final mounting method and configuration than the VESA-compliant screws). HP recommends actural or construction professional to determine the required for your application and to ensure that art applied loads.

© Copyright 2008 Hewlett-Packard Development Company, L.P.

Microsoft and Windows are trademarks or registered trademarks of Microsoft Corporation in the U.S. and other countries. Windows Vista is either a registered trademark or trademark of Microsoft Corporation in the United States and/or other countries. ENERGY STAR is a registered mark owned by the U.S. government.

The only warranties for HP products and services are set forth in the express warranty statements accompanying such products and services. Nothing herein should be construed as constituting an additional warranty. HP shall not be liable for technical or editorial errors or omissions contained herein.

